

05.40.00 (Cold-Formed Metal Framing)



HDS[®] 600HDS300-54 (50ksi, CP60) - As Header

6" Heavy duty stud with 3" flange for structural openings - Unpunched


Geometric Properties

Web depth: 6.000 in Yield strength, Fy: 50ksi Coating: CP60 Flange width (A): 3.000 in **Return lip (B):** 2.250 in Stiffening lip (C): 0.750 Thickness: 54mils (16ga) Design Thickness: 0.0566 in Min. steel thickness: 0.0538 in

Thickness. 54mms (10ga) Design Thickness. 0.0500 m	. Steel tillekiless. 0.0000 ill	
Gross Section Properties of Full Section, Strong Axis		
Cross sectional area (A)	0.983 in ²	
Member weight per foot of length	3.34 lb/ft	
Moment of inertia (Ix)	4.851 in ⁴	
Section Modulus (Sx)	1.617in ³	
Radius of gyration (Rx)	2.222 in	
Moment of inerita (ly)	1.571 in ⁴	
Section modulus (Sy)	1.048 ³	
Radius of gyration (Ry)	1.265 in	
Effective Section Properties		
Cross sectional area (Ae)	0.395 in ²	
Moment of Inertia about x-axis (Ixe)	4.753 in ⁴	
Moment of Inertia about y-axis (Iye)	1.573 in ⁴	
Section Modulus about x-axis (Sxe)	1.379 in ³	
Section Modulus about y-axis (Sye)	1.048 in ³	
Allowable local moment capacity about x-axis (Max-local)	41.30 (in-k)	
Allowable local moment capacity about y-axis (May-local)	31.37 (in-k)	
Allowable distortional moment capacity about x-axis (Max-dist)	47.66 (in-k)	
Allowable distortional moment capacity about y-axis (May-dist)	30.29 (in-k)	
Shear strength capacity of section about x-axis (Vax)	2822 lbs	
Shear strength capacity of section about y-axis (Vay)	5767 lbs	
Torsional Properties		
St. Venant torsional constant (J x 1000)	1.052 in ⁴	
Warping constant (Cw)	38.082 in ⁶	
Distance from shear center to the centroid along the principal axis (Xo)	-3.630 in	
Distance from shear center to web centerline (m)	1.534 in	
Radii of gyration (Ro)	4.440 in	
Torsional flexural constant (Beta)	0.332	

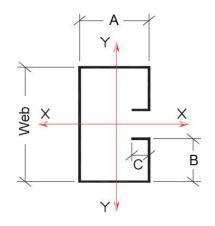
Code Approvals & Performance Standards

- AISI S100-16 (2020) w/S2-20 North American Specification for the Design of Cold-Formed Steel Structural Members
- AISI S240-20 North American Standard for Cold-Formed Steel Structural Framing
- o (Compliant to ASTM C955, but IBC replaced with AISI S200 in IBC 2015, AISI S240 in IBC 2018)
- Section A3 Material Chemical & mechanical requirements (Referencing ASTM A1003/A1003M)
- Section A4 Corrosion Protection (Referencing ASTM A653/A653M)
- Section C Installation (Referencing ASTM C1007)
- IBC 2021 International Building Code
- IAPMO ER-0723 Evaluation Report for HDS and RedHeader Pro
- SDS For ASTM A1003 Steel Framing Products For Interior Framing, Exterior Framing and Clips/Accessories



Features:

- Replaces lay-in and boxed headers
- Reduces material pieces, weight & screws
- Reduces installation time



Ordering Information:

Header lengths should be ordered 1/2" shorter to fit inside HDSC Header Brackets (Header length = inside of jamb to inside of jamb - 1/2")

Sustainability Credits For more details and LEED letters contact Technical Services at 888-437-3244 or visit clarkdietrich.com/LEED.

- LEED v4.1 MR Credit: Environmental Product Declarations: EPD (1 point) - Sourcing of Raw Materials (up to 2 points) - Material Ingredients (1 point) - Construction and Demolition Waste Management (up to 2 points)
- LEED v4 MR Credit: Building Product Disclosure and Optimization: EPD (1 point) -Sourcing of Raw Materials (1 point) - Material Ingredients (1 point) - Construction and Demolition Waste Management (up to 2 points) -Innovation Credit (up to 2 points).

05.40.00 (Cold-Formed Metal Framing)



Technical Services: 888-437-3244, Engineering Services: 877-832-3206, Sales 800-543-7140

HDS[®] 600HDS300-54 (50ksi, CP60) - As Jamb

6" Heavy duty stud with 3" flange for structural openings - Unpunched

Geometric Properties

Web depth: 6.000 in Yield strength, Fy: 50ksi Coating: CP60 Flange width (A): 3.000 in Return lip (B): 2.250 in Stiffening lip (C): 0.750 Thickness: 54mils (16ga) Design Thickness: 0.0566 in Min. steel thickness: 0.0538 in

Gross Section Properties of Full Section, Stro	ng Axis
Cross sectional area (A)	0.983 in ²
Member weight per foot of length	3.34 lb/ft
Moment of inertia (lx)	4.851 in ⁴
Section Modulus (Sx)	1.617in ³
Radius of gyration (Rx)	2.222 in
Moment of inertia (ly)	1.571 in ⁴
Section modulus (Sy)	1.048 ³
Gross radius of gyration (Ry)	1.265 in
Effective Section Properties	
Cross sectional area (Ae)	0.395 in ²
Moment of Inertia about x-axis (Ixe)	4.753 in ⁴
Section Modulus about x-axis (Sxe)	1.225 in ³
Allowable local moment capacity about x-axis (Max-local)	36.68 (in-k)
Allowable distortional moment capacity about x-axis (Max-dist)	47.43 (in-k)
Shear strength capacity of section about x-axis (Vax)	1947 lbs
Shear strength capacity of section about y-axis (Vay)	5767 lbs
Torsional Properties	
St. Venant torsional constant (J x 1000)	1.052 in ⁴
Warping constant (Cw)	38.082 in ⁶
Distance from shear center to the centroid along the principal axis (Xo)	-3.630 in
Distance from shear center to web centerline (m)	1.534 in
Radii of gyration (Ro)	4.440 in
Torsional flexural constant (Beta)	0.332
Maximum unbraced length (Lu)	100.4 in
Axial Load	
Allowable axial load for section	11.0 kips

- · Axial load capacities are based on full-braced condition (structural elements that are installed to provide full restraint or support, i.e. KL=0)
- Section properties are based on a punched jamb stud.

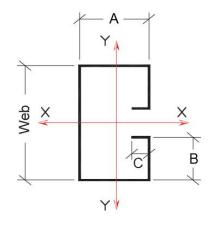
Code Approvals & Performance Standards

- AISI S100-16 (2020) w/S2-20 North American Specification for the Design of Cold-Formed Steel Structural Members
- AISI S240-20 North American Standard for Cold-Formed Steel Structural Framing
 - o (Compliant to ASTM C955, but IBC replaced with AISI S200 in IBC 2015, AISI S240 in IBC 2018)
 - Section A3 Material Chemical & mechanical requirements (Referencing ASTM A1003/A1003M)
 - Section A4 Corrosion Protection (Referencing ASTM A653/A653M)
- Section C Installation (Referencing ASTM C1007)
- IBC 2021 International Building Code
- IAPMO ER-0723 Evaluation Report for HDS and RedHeader Pro
- SDS For ASTM A1003 Steel Framing Products For Interior Framing, Exterior Framing and Clips/Accessories



Features:

- Replaces lay-in and boxed headers.
- · Reduces material pieces, weight & screws.
- · Reduces installation time.



Sustainability Credits For more details and LEED letters contact Technical Services at 888-437-3244 or visit clarkdietrich.com/LEED.

- LEED v4.1 MR Credit: Environmental Product Declarations: EPD (1 point) - Sourcing of Raw Materials (up to 2 points) - Material Ingredients (1 point) - Construction and Demolition Waste Management (up to 2 points)
- LEED v4 MR Credit: Building Product Disclosure and Optimization: EPD (1 point) -Sourcing of Raw Materials (1 point) - Material Ingredients (1 point) - Construction and Demolition Waste Management (up to 2 points) -Innovation Credit (up to 2 points).